

Vishay Telefunken

Backlighting LED in Ø 3 mm Tinted Non-Diffused Package

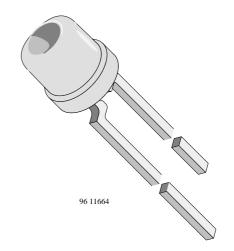
Color	Туре	Technology	Angle of Half Intensity ±φ
High efficiency red	TLVH4201	GaAsP on GaP	85°

Description

The TLVH4201 series was developed for backlighting. Due to its special shape the spatial distribution of the radiation is qualified for backlighting.

To optimize the brightness of backlighting a custom—built reflector (with scattering) is required. Uniform illumination can be enhanced by covering the front of the reflector with diffusor material.

This is a flexible solution for backlighting different areas.



Features

- High light output
- Wide viewing angle
- Categorized for luminous flux
- Tinted clear package
- Low power dissipation
- Low self heating
- Rugged design
- High reliability

Applications

Backlighting of display panels, LCD displays, symbols on switches, keyboards, graphic boards and measuring scales
Illumination of large areas e.g. dot matrix displays

TLVH4201

Vishay Telefunken



Absolute Maximum Ratings

 $T_{amb} = 25$ °C, unless otherwise specified

TLVH4201

Parameter	Test Conditions	Symbol	Value	Unit
Reverse voltage		V _R	6	V
DC forward current	T _{amb} ≤ 60°C	lF	30	mA
Surge forward current	t _p ≦ 10 μs	I _{FSM}	1	Α
Power dissipation	T _{amb} ≤ 60°C	P _V	100	mW
Junction temperature		Ti	100	°C
Operating temperature range		T _{amb}	-20 to +100	°C
Storage temperature range		T _{stg}	-55 to +100	°C
Soldering temperature	$t \le 5 \text{ s}, 2 \text{ mm from body}$	T _{sd}	260	°C
Thermal resistance junction/ambient		R _{thJA}	400	K/W

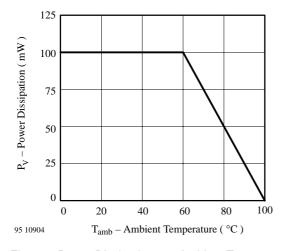
Optical and Electrical Characteristics

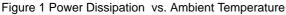
 $T_{amb} = 25$ °C, unless otherwise specified

High efficiency red (TLVH4201)

Parameter	Test Conditions	Type	Symbol	Min	Тур	Max	Unit
Luminous flux	I _F = 15 mA		φу	16		32	mlm
Dominant wavelength	I _F = 10 mA		λ_{d}	612		625	nm
Peak wavelength	I _F = 10 mA		λρ		635		nm
Angle of half intensity	I _F = 10 mA		φ		±85		deg
Forward voltage	I _F = 20 mA		V_{F}		2.4	3	V
Reverse voltage	$I_R = 10 \mu A$		V_{R}	6	15		V
Junction capacitance	$V_R = 0$, $f = 1 MHz$		C _i		50		pF

Typical Characteristics ($T_{amb} = 25^{\circ}C$, unless otherwise specified)





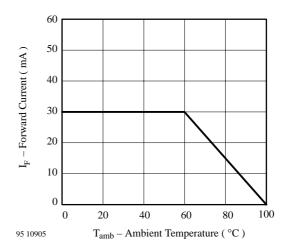


Figure 2 Forward Current vs. Ambient Temperature



Vishay Telefunken

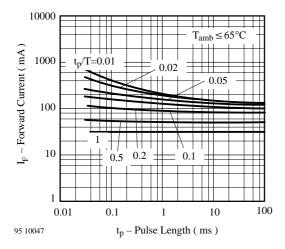


Figure 3 Forward Current vs. Pulse Length

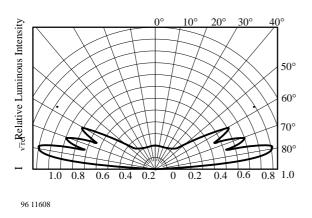


Figure 4 Rel. Luminous Intensity vs.
Angular Displacement

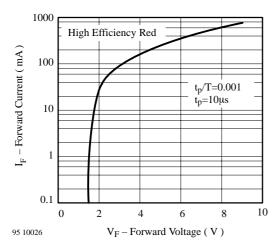


Figure 5 Forward Current vs. Forward Voltage

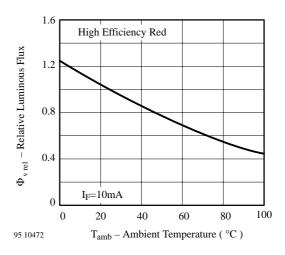


Figure 6 Rel. Luminous Flux vs. Ambient Temperature

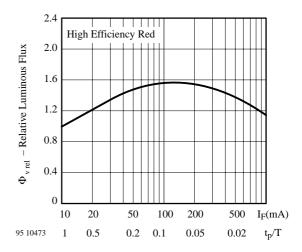


Figure 7 Rel. Luminous Flux vs. Forw. Current/Duty Cycle

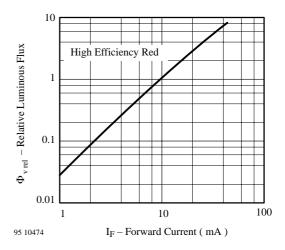


Figure 8 Relative Luminous Flux vs. Forward Current

TLVH4201

Vishay Telefunken



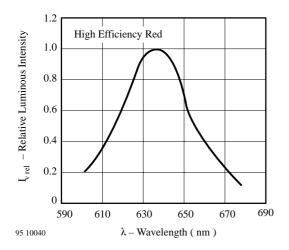
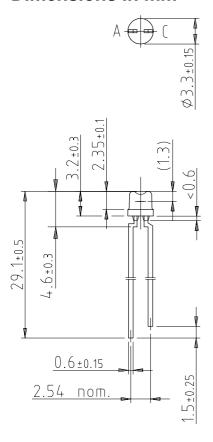
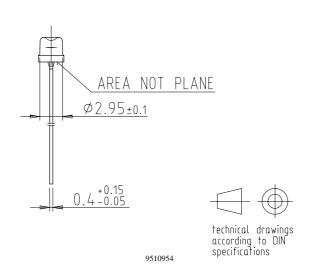


Figure 9 Relative Luminous Intensity vs. Wavelength

Dimensions in mm







Vishay Telefunken

Ozone Depleting Substances Policy Statement

It is the policy of Vishay Semiconductor GmbH to

- 1. Meet all present and future national and international statutory requirements.
- 2. Regularly and continuously improve the performance of our products, processes, distribution and operating systems with respect to their impact on the health and safety of our employees and the public, as well as their impact on the environment.

It is particular concern to control or eliminate releases of those substances into the atmosphere which are known as ozone depleting substances (ODSs).

The Montreal Protocol (1987) and its London Amendments (1990) intend to severely restrict the use of ODSs and forbid their use within the next ten years. Various national and international initiatives are pressing for an earlier ban on these substances.

Vishay Semiconductor GmbH has been able to use its policy of continuous improvements to eliminate the use of ODSs listed in the following documents.

- 1. Annex A, B and list of transitional substances of the Montreal Protocol and the London Amendments respectively
- 2. Class I and II ozone depleting substances in the Clean Air Act Amendments of 1990 by the Environmental Protection Agency (EPA) in the USA
- 3. Council Decision 88/540/EEC and 91/690/EEC Annex A, B and C (transitional substances) respectively.

Vishay Semiconductor GmbH can certify that our semiconductors are not manufactured with ozone depleting substances and do not contain such substances.

We reserve the right to make changes to improve technical design and may do so without further notice.

Parameters can vary in different applications. All operating parameters must be validated for each customer application by the customer. Should the buyer use Vishay-Telefunken products for any unintended or unauthorized application, the buyer shall indemnify Vishay-Telefunken against all claims, costs, damages, and expenses, arising out of, directly or indirectly, any claim of personal damage, injury or death associated with such unintended or unauthorized use.

Vishay Semiconductor GmbH, P.O.B. 3535, D-74025 Heilbronn, Germany Telephone: 49 (0)7131 67 2831, Fax number: 49 (0)7131 67 2423